
One Dóllas




Winter

1982

THE HISTORIC HUNTSVILLE Q U A R T E R L Y

Of Architecture & Preservation



THE HISTORIC HUNTSVILLE Q U A R T E R L Y

Of Architecture & Preservation

Vol. VIII, No. 2

Winter, 1982

Contents

- 2 Edgar Lee Love Huntsville Architect and Preservationist by Linda Bayer
- 4 Stately Old Architecture in Alabama Public Buildings and Country
 Homes Erected in and about Huntsville in the Early Days of the Last
 Century

by Edgar Love

- 10 Taxes and Preservation The Economic Recovery Tax Act of 1981
- 18 HHFoundation News...

 Members....New Executive Director
- 19 The Lyric Theater
- 20 from the Chairman...

THE HISTORIC HUNTSVILLE QUARTERLY is published four times a year by the Historic Huntsville Foundation, Inc., P. O. Box 786, Huntsville, Alabama 35804. Linda Bayer, Editor; Lynn Jones, Associate Editor. Subscriptions are mailed free to all members of the Foundation.

Edgar Lee Love

HUNTSVILLE ARCHITECT AND PRESERVATIONIST

by Linda Bayer

The following article was originally published May 1906 in the national architectural journal Indoors and Out. The author was Edgar Lee Love, a practicing Huntsville architect who probably deserves to be recognized as the city's first active preservationist for his efforts to document and preserve Huntsville's nineteenth century architecture. Unfortunately Love's files and records are not available, but a few of his activities that are known suggest that Love was exceptionally concerned about the fate of the city's historic structures. His observation. contained in this article, that the first Cumberland Presbyterian Church was torn down "to make way for a more modern but less artistic building" illustrates his awareness that contemporary designs were not necessarily an improvement over older styles.

Edgar Love was born in Missouri in 1867 and moved to Huntsville in the early 1890s. After his marriage in 1894, Love erected a home for his wife and himself; its unusual triangular shape indicates that Love might have acted as his own architect and contractor for this project. The 1900 census lists Love as a carpenter although in fact he began working as a construction supervisor for a local architect in that year. All of which suggests that Love had some building experience prior to his arrival in Huntsville and was just waiting for an opportunity to train as an architect.

This chance came in 1900 when Herbert Cowell, an architect from Joliet, Illinois, moved his practice to Huntsville. His affiliation with Love began immediately and advanced rapidly; in 1903 Cowell and Love were awarded the commission to design the

Carnegie Library in Decatur. In 1905 Cowell left Huntsville to return to Illinois, by which time he had completed a number of commissions including the Van Valkenburg-McCauley House on Franklin Street, the second East Clinton Street School (now demolished), and the Struve-Hav commercial building at Jefferson and Holmes streets. Working with Cowell on these varied projects must have provided Love with all the formal training he needed, for after Cowell's departure, Love opened his own architectural practice which continued until his death in 1936. From 1913 through 1915 he also maintained an office in Birmingham where he was awarded several commissions. During his thirty year career, Love designed many local structures including the YMCA, the Masonic Temple, the Huntsville Carnegie Library, the Dunnavant's building, the old Butler School, and numerous residences.

The first years of this century in Huntsville probably provided only sporadic employment for an architect, leaving Love with sufficient time to devote to personal pursuits. He was obviously attracted at an early date to the numerous early nineteenth century buildings still standing in Huntsville. Although the local newspapers occasionally mourned the demolition of yet another antebellum mansion, Love apparently was the first person to consciously study and record the city's historic architecture. By the date of his article-1906-he had already examined the prominent local structures for similarities in design and construction techniques and had begun research to determine construction dates and building histories. The errors that

appear in this article are natural in light of the fact that Love was conducting pioneer work, and he probably relied on personal recollections for much of his information.

Among Love's other known preservation activities were proposals for adaptive reuse of exising buildings—a concept popular today but not so common when Love began advocating it. In 1911 the owners of the Elks Theatre contemplated converting it into an "up-to-date" hotel and commissioned Love to draw the plans. As the Mercury reported, "Architect Ed Love has figured out a way of providing enough rooms to meet requirements by putting two stories on the business section instead of only one and without making use of the theater....Architect Love opposed ruining the theater also, and he got busy with his pencil with the result that he now has rough outlines of a plan that will solve the problem." [November 22, 1911, p.1] One receives the impression from this description that Love determined to save the theater although not specifically so requested by his client.

His interest in preserving Huntsville landmarks through renovation surfaced again two years later when the county commissioners needed a larger courthouse. On that occasion, Love proposed to preserve the existing courthouse (designed by George Steele) but enlarge it by adding wings on the east and west to match those on the north and south. Love's proposal was rejected and the courthouse razed, but not before Love had made detailed measured drawings of it. The following year, 1914, Love supplied plans to renovate and enlarge the Russell house on Madison Street for use as the new city hall. Throughout his career, he routinely remodeled many residential and commercial buildings in addition to designing new structures.

Another preservation project in which Love played an active role was the Historic American Buildings Survey (HABS). In 1933 the National Park Service began compiling a graphic record of the nation's historic buildings, which provided work during the Depression years for unemployed architects, draftsmen, and photographers. During 1934 and 1935, recording teams worked in the Huntsville area making measured drawings and photographs of some twenty structures. Love directed the work of several of these teams, in addition to redrawing his plans of the demolished Madison County Courthouse for inclusion in the survey.

Considering Love's sustained interest in Huntsville's nineteenth century architecture and his various contributions to its preservation, it seems likely that he amassed a valuable collection of documents on the subject. The inventory of his estate lists "four files filled with records of houses, research work, and drawing paper" and also notes that his architectural library was sold by his ex-wife. These materials—if they still exist—would greatly expand our knowledge of the role Edgar Love played in the development of Huntsville's built environment and of the condition of many antebellum structures which are no longer available for study.

The following article is reprinted in recognition of Edgar Love's early attempts to foster a preservation ethic in our community.

Stately Old Architecture in Alabama

Public Buildings and Country Homes Erected in and about Huntsville in the Early Days of the Last Century

BY EDGAR L. LOVE

From information received from the Cherokee Indians, John Hunt came to Madison County, Alabama, in 1805, searching for the famous Big Spring. Four years later the United States government sold the territory at public auction. Wealthy purchasers from Virginia, North Carolina and Georgia were able to buy large tracts, and that part on which the original town of Huntsville was built fell to one Leroy Pope, a lineal descendant of Alexander Pope, the poet. The town was first named "Twickenham," after the ancestral home in England. note: It appears that Leroy Pope greatly admired Alexander Pope but was not related to him.1 These early settlers were at once able to improve their lands; and the fertility of the soil, the delightful climate and the grandeur of the scenery soon attracted to Madison County other persons of wealth and culture from the neighboring states. Sons and daughters of Virginia, Carolina and Georgia built a civilization here and with it came the desire to build new homes and public structures after the manner of those left behind.

There is no record of any professional architect living at Huntsville until after the Civil War; but the buildings existing to-day certainly show study and training on the part of the designers, and the mechanics who carried out the plans were marvels of patience and ingenuity. [Love's knowledge of and appreciation for the work of architect George Steele apparently post-dates this article.] Searching through any of these old buildings one will find the interiors quite as interesting. if

not more so, than the exteriors. Chimneypieces, stairways, cupboards, door and window casings and paneling are of quaint design and show much refinement of detail.

All the houses illustrated, except the Clay house [513 Eustis], are of the usual plan of the time: that is, with a great central hall running through the house containing the main stairway, and on either side rooms twenty to twenty-five feet and in some cases thirty feet square. Usually these rooms are in suites of two with folding doors between. One-story wings at the side of the house for accommodating guests are quite frequent, as in the Garth [517 Franklin], Bierne [300 Williams] and the Robinson [2709 Meridian] houses. The ever-present negro quarters are in some cases at the rear, in others at the sides. Columns forming the two-storied colonnades are of brick covered with stucco and with bases usually of stone. Some of the brickwork is laid in the Flemish bond style, but usually the regular bond is used and tied with bricks 8 x 8 inches square. The bank building [First Alabama Bank] is of the native blue limestone, and at the rear has been covered with stucco. a treatment also given the Courthouse.

"The Grove" was an old plantation home built in 1815 and is now entirely surrounded by the city of Huntsville. [The Grove stood on the present site of the Mental Health Center.] Soon after this the Echols house was erected by Leroy Pope on a bluff overlooking the city. The bricks for the house were made in East Tennessee, and were



THE GROVE

THE ROBINSON HOUSE





THE FIRST NATIONAL BANK OF HUNTSVILLE

brought down the river on flatboats. Garth house was built about 1820, and presents a fine appearance to-day amid a surrounding of lofty elms. It is one of the few examples with a Grecian Doric portico. The Clay house was built in the same year, and the Bierne house was completed eighteen years later by Col. John Bradley. It cost \$32,000, and the construction covered a period of nine years. The Robinson place is an old plantation home, four miles north of Huntsville, once occupied by James and Dolly Madison. It was built in 1835. This story is highly suspect; apparently the Robinson house was not constructed until after James Madison's death.1

The Cumberland Presbyterian Church, built about 1830, shows the type of church architecture of the day. It was torn down in 1899 to make way for a more modern but less artistic building for the congregation. [This church was constructed during the 1850s; Love was in charge of its demolition in 1899.]

The branch of the old state bank of Alabama, now the First National Bank of

Huntsville, was completed in 1836 at a cost of \$76,000, according to an itemized account of the work still on file in the building. In the upper story and in the rear of the building shown on the left there are many suites of rooms where the bank officials resided. These apartments were elaborately fitted up, as the entrances would indicate. The gallery under the portico and the small doors at the right and left of the main entrance are of recent date. [Construction of the bank building was actually completed in 1840; the alterations to the facade were made in 1900.]

The Madison Courthouse—the very name suggests and recalls the stormy periods before, during and after the Civil War—was completed in 1836 at a cost of \$52,000. It stands to-day, a dignified and probably the best example of Grecian Doric architecture in the entire South; in its historic circuit court-room many southern and national celebrities have made their maiden speeches, and here has been heard the thundering eloquence of Clay, Yancey, King, Clemens, Walker, Prentiss and others of equal fame. [This court-

house was demolished in 1913.]

During the Civil War, Huntsville witnessed a continuous change from the occupation of Federal and Confederate troops. It suffered from the passage back and forth of both armies, who used in turn the Courthouse as their headquarters. After the war it was the

seat of the infamous "Carpet-Bag Government" for north Alabama, when the negroes voted and the white men looked on. There are other specimens of architecture in Madison County equal to these; but the examples shown are representative of all.



THE CLAY HOUSE

The photographs that illustrate this reprint of Edgar Love's article are—with two exceptions—the identical photographs that appeared in the original 1906 publication in **Indoors** and Out. Only the originals of The Grove and the Cumberland Presbyterian Church could not be located; however the photographs of these two structures included here date from the turn of the century. All of these photographs and the ones of the Lyric Theater were made available courtesy of the Huntsville Public Library.

COVER PHOTO: THE CUMBERLAND PRESBYTERIAN CHURCH



THE ECHOLS HOUSE







THE MADISON COUNTY COURTHOUSE



TAXES AND PRESERVATION

The Economic Recovery Tax Act of 1981 (ERTA) makes dramatic changes in the federal tax treatment of real estate investments and establishes favorable new tax incentives for the rehabilitation of historic properties. The 60-month amortization and accelerated depreciation provisions of the 1976 Tax Act and the 10% investment tax credit of the 1979 Tax Act have been repealed and replaced with a three-tier system of Investment Tax Credits for rehabilitation expenditures. A 15% Investment Tax Credit (ITC) is available for the rehabilitation of buildings at least 30 years old; a 20% ITC for buildings at least 40 years old; and a 25% ITC for Certified Historic Structures.

Each of these Investment Tax Credits may be used in conjunction with a 15-year cost recovery period. ERTA replaces the present system of **depreciation** deductions with **recovery** deductions, so that capital costs for either new or used property are recovered—using either straightline or accelerated methods—over a fixed recovery period—15, 35 or 45 years—instead of over the useful life. With these provisions, Congress finally has eliminated the long-standing bias in favor of new construction by mandating the same methods of cost recovery and the same recovery periods for both new and used property. This should create a significant stimulus for the rehabilitation of the country's historic buildings and neighborhoods and, in fact, reflects a definite intent to encourage reinvestment in these properties. The Senate Committee on Finance Report observed at the time of the Tax Reform Act of 1976:

Investments in new structures and new locations do not necessarily promote economic recovery if they are at the expense of older structures, neighborhoods, and regions. A new structure with new equipment may add little to capital formation or productivity if it simply replaces an existing plant in an older structure in which the new equipment could have been installed. Furthermore, the relocation of business can result in substantial hardship for individuals and communities. Since this hardship does not affect the profitability of the business, it may not have been fully taken into account in the decision to relocate, even though it is an economic detriment to the society as a whole. The increased credit for rehabilitation expenditures is intended to help revitalize the economic prospects of older locations and prevent the decay and deterioration characteristic of distressed economic areas.

The 25%Investment Tax Credit for Certified Historic Structures is the most beneficial tax treatment available for real estate investment under the amended Internal Revenue Code. In general, the ITC available for rehabilitation expenses of historic property can result in greater immediate tax savings than any form of accelerated or straightline depreciation. Additionally, the requirement that rehabilitation expenditures be depreciated by the straightline method when the ITC is elected virtually eliminates the problems created by the recapture and the minimum tax rules, which are related to accelerated depreciation.

The following explanation of the provisions of the Economic Recovery Tax Act of 1981 that relate to the rehabilitation of historic properties is for **GENERAL INFORMATIONAL PURPOSES ONLY**. The IRS is expected to publish regulations governing the application of ERTA. The interpretations included here are based on previous IRS rulings concerning similar provisions but do not necessarily represent the final regulations that will be adopted. Also, the IRS can be expected to define more precisely the terminology of the act and to prescribe additional requirements for meeting the various tests. Obviously, anyone expecting to use these provisions should consult professional counsel.

PROVISIONS OF THE ECONOMIC RECOVERY TAX ACT OF 1981 RELATING TO THE REHABILITATION OF HISTORIC BUILDINGS

An INVESTMENT TAX CREDIT (ITC) is allowed for the QUALIFIED REHABILITATION EXPENDITURES of a QUALIFIED REHABILITATED BUILDING.

- An Investment Tax Credit is a percentage of rehabilitation expenditures that offers a dollar for dollar reduction in taxes. An ITC is subtracted from the amount of taxes owed, in contrast to a deduction which merely reduces a taxpayer's income subject to taxation.
- A Qualified Rehabilitated Building is defined as any building
 - that has been SUBSTANTIALLY rehabilitated, and
 - that has been placed in service prior to the beginning of rehabilitation work (although it may now be vacant), and
 - that retains in place 75% or more of the existing external walls.
- Qualified Rehabilitation Expenditures are defined as any amount incurred after December 31, 1981, for improvements
 - that have a recovery period of at least 15 years, and
 - that have been incurred in connection with the rehabilitation of a Oualified Rehabilitated Building, and
 - that have been SUBSTANTIAL.

To be a SUBSTANTIAL rehabilitation, the rehabilitation expenses over a 24-month period (ending on the last day of the taxable year) must exceed the **greater** of either the ADJUSTED BASIS of the property or \$5,000. This time period can be extended to 60 months if the architectural plans and specifications for all construction phases are completed before rehabilitation work begins.

The Adjusted Basis of the property is the cost of the building, plus any capital improvements, less any depreciation. The adjusted basis does not include the land.

INVESTMENT TAX CREDITS

Age and Type of Structure	ITC	Depreciation Life/ Method	Reduction of Basis by Amount of ITC?
30 to 39 years/ nonresidential	15%	15 years/ straightline	yes
40 years and older/ nonresidential	20%	15 years/ straightline	yes
CERTIFIED HISTORIC STRUCTURE residential and nonresidential	25%	15 years/ straightline	no

The 15% ITC can be taken for the Qualified Rehabilitation Expenditures of a nonresidential depreciable building 30 to 39 years old. The adjusted basis of the expenditures must be reduced by the amount of the ITC, and this basis must be depreciated by the straightline method over a 15-year audit-proof recovery period.

The 20% ITC can be taken for the Qualified Rehabilitation Expenditures on a nonresidential depreciable building 40 years and older. The adjusted basis of the expenditures must be reduced by the amount of the ITC, and this basis must be depreciated by the straightline method over a 15-year audit-proof recovery period.

The 25% ITC can be taken only for CERTIFIED REHABILITATION expenditures carried out in connection with a CERTIFIED HISTORIC STRUCTURE. The Certified Historic Structure can be either residential or nonresidential so long as it is an income-producing property. The basis of the rehabilitation expenditures is **not** reduced by the amount of the ITC, and this basis must be depreciated using the straightline method over a 15-year audit-proof recovery period.

- A Certified Historic Structure means any building (and its structural components)
 - is listed on the National Register, or
 - is located in a National Register historic district and is certified by the Secretary of the Interior as being of significance to the district.
- A Certified Rehabilitation means any rehabilitation of a Certified Historic Structure that the Secretary of the Interior has certified as being consistent with the historic character of the property or the district in which it is located.

No ITC is allowed for rehabilitation of a building (other than a Certified Historic Structure) less than 30 years old.

The Investment Tax Credit may not be taken if

- the rehabilitation expenditure is attributable to the enlargement of the existing building, or
- the rehabilitation expenditures are depreciated using an accelerated method, or
- the expenditure is attributable to the acquisition cost of the building, or
- the energy tax credit has been taken on the rehabilitation expenditure, or
- the rehabilitation of a Certified Historic Structure is not a Certified Rehabilitation.

Rehabilitation can include reconstruction, renovation and restoration.

Rehabilitation expenditures are treated as new property for the purpose of computing the Investment Tax Credit. If the ITC is elected, the rehabilitation expenditures must be depreciated by the straightline method. The building shell and new construction are not eligible for the ITC.

The Investment Tax Credit is recaptured (taxed as ordinary income) if the property is disposed of within 5 years after it is placed in service.

- A property is placed in service when it is available for use whether or not it is actually used.
- The ITC is earned at the rate of 20% per year of holding.

Years Property Held	Percentage of Recapture
less than 1	100%
1 to 2	80%
2 to 3	60%
3 to 4	40%
4 to 5	20%
more than 5	0%

• The straightline depreciation taken in conjunction with the rehabilitation tax credit is not subject to recapture.

The owner or owners of an eligible building may take the ITC on Qualified Rehabilitation Expenditures. The owner of a rehabilitated building leased and used by a tax-exempt organization or governmental unit is also permitted the ITC, retroactive to July 30, 1980. The tenant of a building is entitled to the ITC if, on the date the rehabilitation is completed, the remaining term of the lease is at least 15 years.

There are limitations on the amount of Investment Tax Credit that may be taken in any one year. The credit may be applied to 100% of the first \$25,000 of tax liability and 90% of the tax liability in excess of \$25,000. The excess investment credit may be carried back to the 3 preceding tax years and forward to the 15 succeeding tax years.

Demolition of a Certified Historic Structure is discouraged. If a Certified Historic Structure is demolished, both the costs of demolition and the adjusted basis of the building must be capitalized as part of the land cost and cannot be depreciated. However the provision denying accelerated depreciation for a new building constructed on the site of a demolished Certified Historic Structure has been repealed effective January 1, 1982.

Depreciable property located in a National Register historic district must be CERTIFIED before any of the tax credits can be taken.

- 15% and 20% ITC: ERTA presumes that all buildings within a National Register historic district contribute to the district unless the Secretary of the Interior determines otherwise. Consequently to take the 15% or 20% ITC, an owner must submit Part 1 of the Certification Application and receive a determination that the building is not of historic significance to the district. Rehabilitation work on non-historic buildings does not need to be reviewed or certified for the ITC. (However, non-historic buildings located in historic districts must still meet all local building regulations, including approval of the architectural review board for that district.)
- 25% ITC: In order to take the 25% ITC on a building located in a National Register historic district, the owner must submit both Part 1 and Part 2 of the Certification Application to the Secretary of the Interior. Part 1 determines that the building is a Certified Historic Structure; Part 2 determines that the rehabilitation plans meet all requirements of the "Secretary of the Interior's Standards for Rehabilitation" and thus will be a Certified Rehabilitation. If the rehabilitation work on a Certified Historic Structure is **not** certifiable, **no** tax credit can be taken.

The 15% and 20% ITC are available for depreciable nonresidential properties that are at least 30 years old and

- if **not** located in a historic district, meet the tests for both a Qualified Rehabilitated Building and Qualified Rehabilitation Expenditures, or
- if located in a historic district, have been certified as not contributing to the district and meet the tests for a Qualified Rehabilitated Building and Qualified Rehabilitation Expenditures.

The 25% ITC is available only for a Certified Historic Structure having a Certified Rehabilitation. A lesser ITC cannot be taken with a Certified Historic Structure. The 25% ITC is the only rehabilitation tax credit that can be used with an income-producing residential property.

None of the Investment Tax Credits can be taken for owner-occupied residential property. However, owners of Certified Historic Structures who live in a portion of the building and use the remainder for commercial or residential rental can claim the 25% ITC, on a pro rata basis, for that part of the building that is income-producing.

The 15%, 20% and 25% Investment Tax Credits apply to Qualified Rehabilitation Expenditures incurred on or after January 1, 1982. There is no expiration date.

The Tax Act of 1981 repeals the following provisions as of January 1, 1982:

- the existing 10% ITC for rehabilitation of commercial buildings 20 years and older, and
- the 60-month amortization and accelerated depreciation provisions, and
- the provision denying accelerated depreciation for buildings erected on the site of a demolished Certified Historic Structure.

A transition rule permits projects that incur Qualified Rehabilitation Expenditures both before and after January 1, 1982, to combine the old and new law.

• Expenditures incurred before January 1, 1982, can qualify for the 10% ITC (plus accelerated depreciation) or 60-month amortization.

- Expenditures incurred after January 1, 1982, must be treated under the new law if they meet the Substantial rehabilitation test.
- Expenditures incurred after January 1, 1982, that do **not** meet the Substantial rehabilitation test, may continue to be treated under the old law and take the 10% ITC. Rehabilitation work on a 20-year old building begun before January 1, 1982, may continue to use the 10% ITC until completion if the rehabilitation would have qualified under the old law.
- The Economic Recovery Tax Act contains no similar provision for extension of amortization treatment for rehabilitation work that is completed in 1982.
- A taxpayer who has completed, prior to 1982, a Substantial rehabilitation of a Certified Historic Structure and elected a tax incentive under the old law must continue to use that tax treatment after January 1, 1982.

The CONSERVATION EASEMENT is another legal device that has tax consequences for owners of historic properties and provides the only tax benefit available to the homeowner. The Tax Treatment Extension Act of 1980 made permanent the federal income and estate tax deductions for charitable contributions of partial interests in real property.

- A Conservation Easement is a legal agreement between a property owner and the holder of the easement which governs present and future treatment of the property. It is an interest or right in property that is less than the full, or fee simple, interest. An easement is a legal document, written in deed form and filed with the probate judge.
- An easement may be placed on scenic or open space, a building facade, an interior space, or any combination of these. The terms of the easement may restrict future development rights or provide for the preservation of a structure. For the purpose of federal income taxes, the easement must be donated in perpetuity; this means that the easement will similarly affect all future owners of the property.
- An easement must be donated to a qualified organization. This can be a governmental agency or a publicly supported charity.
- The donation of the easement must be "exclusively for conservation purposes," defined as the preservation of historically important land areas and Certified Historic Structures. For the purpose of a conservation easement, a Certified Historic Structure is the same as defined above except that it can be either depreciable or non-depreciable (i.e. owner-occupied residence) and may be a building, structure, or land area. An historically important land area is expected to be defined in future IRS regulations as land areas that meet National Register criteria, although actual listing on the Register may not be required.
- For federal income tax purposes, the value of the donated easement is treated as a charitable contribution deduction. The value of the easement is determined by appraisal and is based on the specific terms of the easement, the location of the property, the zoning, and other pertinent considerations. (Because an easement would reduce the adjusted basis of a structure, it could be a useful method of lowering the basis to qualify for a Substantial rehabilitation.)
- Because of the complexity of this device, it is strongly recommended that any one considering its use seek professional advice.

Interpretation and administration of ERTA provisions related to the certification of historic structures and of rehabilitation work is the responsibility of the National Register Division of the National Park Service acting for the Secretary of the Interior. The Internal Revenue Service is responsible for all procedures, legal determinations, and rules and regulations concerning the tax consequences.

THE TAX ACT IN HUNTSVILLE

Certification Procedures:

The Certification Application (available from the Huntsville Planning Department) has two parts.

- Part 1 is used to certify **buildings**. An owner completes Part 1 to determine whether a building in an historic district is a Certified Historic Structure or a non-historic building. Part 1 also can be used to request a preliminary ruling on whether a building appears to meet the criteria for listing on the National Register.
- Part 2 is used to certify **rehabilitation plans** or completed rehabilitation work. An owner should have Part 2 approved before he begins construction if at all possible.
- A building individually listed on the National Register is automatically a Certified Historic Structure; consequently the owner must complete only Part 2 of the Certification Application.
- The Certification Application must be signed by the owner, and it is his responsibility to have the form completed. The city planning department can assist the owner in meeting these requirements. If an architect is involved in the project, he should fill out Part 2.
- Certification Applications for buildings and rehabilitations in Alabama must be submitted to the Alabama Historical Commission, 725 Monroe Street, Montgomery, Alabama 36130 for review. The Commission then forwards the applications to the National Park Service in Atlanta for final determination. This process should take no longer than 90 days; the owner will be notified by letter of the decision.

Certified Historic Structures:

Any Huntsville building presently listed on the National Register is automatically a Certified Historic Structure.

Huntsville has two National Register historic districts, Old Town and Twickenham. For the purposes of the Tax Act, these districts contain three types of structures.

- Owner-occupied houses: These are not depreciable properties. The only tax benefit available for these is the charitable donation deduction for a conservation easement.
- Certified Historic Structures and non-historic structures: These are depreciable buildings that may (Certified Historic Structure) or may not (non-historic structure) contribute to the historic character of the district. To determine whether a building in a district is significant, the owner must complete Part 1 of the Certification Application and mail it to the Alabama Historical Commission.

There are structures in Huntsville, which are neither individually listed on the Register nor located in an historic district, that may be eligible for the Register and hence for the 25% ITC when rehabilitated. To determine if an older building could be a Certified Historic Structure, the owner can either submit Part 1 of the Certification Application to the Alabama Historical Commission for a preliminary ruling or complete a National Register nomination form. The first option should be used if there is any question about the ability of the structure to meet the criteria for listing.

Certified Rehabilitations:

To take the 25% ITC for the rehabilitation of a Certified Historic Structure, the owner must have a Certified Rehabilitation. Any owner contemplating using the 25% ITC should have his rehabilitation plans approved **prior** to the start of construction so that any unacceptable items can be altered while still in the planning stage. It is important to recognize that the owner of a Certified Historic Structure may **not** take a lesser tax credit if his rehabilitation is not certifiable. To get preliminary certification, the owner must complete Part 2 of the Certification Application and mail it with the appropriate documentation to the Alabama Historical Commission.

For Additional Information:

All questions related to the tax consequences of historic rehabilitations should be directed to an accountant or to a tax attorney.

The Huntsville Planning Department can advise and assist in the **certification of buildings and rehabilitations.** Contact the planning staff for • identification of National Register buildings • identification of historic district buildings • Certification Applications • Secretary of the Interior's Standards for Rehabilitation • National Register nomination forms • information on and assistance in completing any of the above forms.

HYPOTHETICAL EXAMPLE OF A SMALL REHABILITATION PROJECT COMPARING THREE TAX OPTIONS AVAILABLE UNDER THE 1981 TAX ACT

Assumptions:

The property is a 19th century store on Main Street that is not currently listed on the National Register but meets the criteria for a Certified Historic Structure.

Acquisition cost 5 years	ago:	\$70,000	The relative values
Land	10,000		determined by ap
Building	60,000		ratio, or by agr
•			II The IDC

The relative values of land and building can be determined by appraisal, by the tax assessor's ratio, or by agreement between buyer and seller. The IRS will probably establish regulations to cover this procedure.

Depreciation taken over 5 years: 15,000 $(60,000 \div 20 \text{ yrs.} = 3,000/\text{yr.})$

The building was purchased 5 years ago and the owner is depreciating it over a 20-year life using the straightline method.

Capital improvements made:

Adjusted basis of building: 45,000(60,000 + 0 - 15,000 = 45,000)

Cost of planned rehabilitation: \$50,000

Adjusted basis = acquisition cost + capital improvements - depreciation.

Option A: Accelerated Depreciation, No Tax Credit

The Economic Recovery Tax Act permits an owner to elect the Accelerated Cost Recovery System (ACRS) for "substantial improvements" made to buildings that have been placed in service prior to December 1980. Substantial improvements are major capital improvements that are (1) made during a 24-month period, (2) made at least 3 years after the building was placed in service, and (3) involve expenditures equal to or in excess of 25% of the adjusted basis of the building. Under ACRS, eligible real property is assigned a 15-year audit-proof recovery period and a 175% declining balance method of recovery. Accelerated cost recovery deductions are computed based on Treasury Department tables. If an owner elects accelerated cost recovery, he cannot qualify for an investment tax credit. Because the total amount of the depreciations, under ACRS, would be subject to recapture if the owner ever disposed of the property, it is unlikely that this method would be elected. However if it were, the total tax savings would be \$3,600 for the first year and \$15,200 for the first five years.

Option B: 25% ITC for Substantial Rehabilitation of a Certified Historic Structure

If the owner chooses to have his property listed on the National Register, he can then elect the 25% ITC for his rehabilitation expenditures. In this case he must depreciate his rehabilitation expenses by the straightline method over a 15-year recovery period.

First Year: Depreciation of building shell: (60,000 ÷ 20 yrs.) ¹	\$3,000	After Five Years: Depreciation of building shell: (3,000 × 5 yrs.)	\$15,000
Cost recovery on rehab expenses: $(50,000 \div 15 \text{ yrs.})^2$	3,333	Cost recovery on rehab expenses: $(3,333 \times 5 \text{ yrs.})$	16,665
Total deductions: (3,000 + 3,333)	6,333	Total deductions: $(15,000 + 16,665)$	31,665
Tax savings: $(6,333 \times 40\%)^3$	2,533	Tax Savings: $(31,665 \times 40\%)$	12,666
ITC: $(50,000 \times 25\%)^4$	12,500	ITC: $(50,000 \times 25\%)$	12,500
TOTAL TAX SAVINGS: (2,533 + 12,500)	\$15,033	TOTAL TAX SAVINGS: (12,666 + 12,500)	\$25,166

The owner must continue to depreciate the building shell by the method previously established. With the 25% ITC, the owner is permitted to depreciate the full amount of his rehabilitation expenses. The recovery period is 15 years rather than the useful life.

³ This example assumes the owner is in the 40% tax bracket.

⁴ Assuming rehab expenses of \$50,000. The ITC can be taken in one year or carried over if it exceeds the owner's tax liability for the year earned.

Option C: 20% ITC for Substantial Rehabilitation of a Non-historic Structure

If the owner decides not to list his property on the National Register, he can take the 20% ITC on a substantial rehabilitation of a building at least 40 years old.

First Year:		After Five Years:	
Depreciation of building shell: (60,000 + 20 yrs.)	\$ 3,000	Depreciation of building shell: $(3,000 \times 5 \text{ yrs.})$	\$15,000
Cost recovery on rehab expenses: $((50,000 - 10,000) \div 15 \text{ yrs.})^{1}$	2,667	Cost recovery on rehab expenses: $(2,667 \times 5 \text{ yrs.})$	13,335
Total deductions: $(3,000 + 2,667)$	5,667	Total deductions: $(15,000 + 13,335)$	28,335
Tax savings: $(5,667 \times 40\%)$	2,267	Tax Savings: $(28,335 \times 40\%)$	11,334
ITC: $(50,000 \times 20\%)$	10,000	ITC: $(50,000 \times 20\%)$	10,000
TOTAL TAX SAVINGS: (2,267 + 10,000)	\$12,267	TOTAL TAX SAVINGS: (11,334 + 10,000)	\$21,334

¹ With the 20% and 15% ITC, the owner must subtract the amount of the ITC from the rehab expenses before figuring the depreciation.

(This example was taken from Preservation News, November 1981, the monthly newspaper of the National Trust for Historic Preservation.)

SECRETARY OF THE INTERIOR'S STANDARDS FOR REHABILITATION

Rehabilitation means the process of returning a property to a state of utility, through repair or alteration, which makes possible an efficient contemporary use while preserving those portions and features of the property which are significant to its historic, architectural, and cultural values. The following "Standards" shall be used by the Secretary of the Interior when determining if a rehabilitation project qualifies as "certified rehabilitation" pursuant to the Economic Recovery Tax Act of 1981.

Every reasonable effort shall be made to provide a compatible use for a property which requires minimal alteration of the building, structure, or site and its environment, or to use the property for its originally intended use. 2. The distinguishing original qualities or character of a building, structure, or site and its environment shall not be destroyed. removal or alteration of any historic material or distinctive architectural features should be avoided when possible. 3. All buildings, structures, and sites shall be recognized as products of their own time. Alterations that have no historical basis and which seek to create an earlier appearance shall be discouraged. Changes which may have taken place in the course of time are evidence of the history and development of a building, structure, or site and its environment. These changes may have acquired significance in their own right, and this significance shall be recognized and respected. 5. Distinctive stylistic features or examples of skilled craftsmanship which characterize a building, structure, or site shall be treated with sensitivity. 6. Deteriorated architectural features shall be repaired rather than replaced, wherever possible. In the event replacement is necessary, the new material should match the material being replaced in

composition design, color, texture, and other visual qualities. Repair or replacement of missing architectural features should be based on accurate duplication of features, substantiated by historic, physical, or pictorial evidence rather than on conjectural designs or the availability of different architectural elements from other buildings or structures. 7. The surface cleaning of structures shall be undertaken with the gentlest means possible. Sandblasting and other cleaning methods that will damage the historic building materials shall not be undertaken. 8. Every reasonable effort shall be made to protect and preserve archeological resources affected by, or adjacent to any project. 9. Contemporary design for alterations and additions to existing properties shall not be discouraged when such alterations and additions do not destroy significant historical, architectural or cultural material, and such design is compatible with the size, scale, color, material, and character of the property, neighborhood or environment. 10. Wherever possible, new additions or alterations to structures shall be done in such a manner that if such additions or alterations were to be removed in the future, the essential form and integrity of the structure would be unimpaired.

HHFoundation News...

The Foundation wishes to recognize and thank the following persons and businesses who have supported the activities of the **Historic Huntsville Foundation** during the past year with special memberships.

Patrons:

Bryson Construction Company Mr. and Mrs. Paul Cobb Mrs. Robert N. Cummer Mr. and Mrs. James Downey, III Dr. and Mrs. Silas W. Grant Dr. and Mrs. William Goodson, Jr. Mr. and Mrs. B. Bart Henson Madelyn Hereford Mr. and Mrs. Francis J. Lavacot Mr. and Mrs. Harvie P. Jones Mr. and Mrs. Patrick E. McCauley Mrs. R. J. Lowe Mr. and Mrs. Royce E. Mitchell Dr. and Mrs. R. Charles Morley, Jr. Mr. and Mrs. Carl H. Morrison Mr. and Mrs. Max D. Murray Mr. and Mrs. Charles T. Paludan Harry M. Rhett, Jr. Mrs. M. W. Rieder Mr. and Mrs. Edward G. Samsa Col. and Mrs. Paul Schuppener Mr. and Mrs. John B. Switzer Mr. and Mrs. George D. Wallace, Jr. Dr. and Mrs. Al Watson Dr. and Mrs. Robert L. Willice Laura Jo Wilbourn

Businesses:

First Alabama Bank of Huntsville
W. L. Halsey Grocery Company
Hicklin Printing Company
Huntsville Times
Jones and Herrin Architects
McAlister & McQuinn Construction, Co.
Peoples National Bank

Benefactors:

Frank and Stevenson Realty Mr. and Mrs. George R. Grumbles Sophie Lowe Young

ananana

The Historic Huntsville Foundation has hired Jennifer Nickel to be its first executive director. She began working for the Foundation on Monday, February 15, and her first duty was to locate an office to serve as the Foundation headquarters. The office selected is a room on the second floor of the Steamboat Gothic House on Lowe Avenue, and after alterations are completed, the office will be open each weekday afternoon—probably from 1 to 5 p.m.

Jennifer graduated from the University of North Alabama with a bachelor's degree in mass communications and a minor in sociology. While working toward her degree. she served an internship with WLAY Radio in Muscle Shoals and then took a position at the station as a news assistant. The following vear she worked as a news assistant for WAAY Radio where she both gathered news and reported it on the air. From 1979 to 1981 Jennifer and her husband Patrick lived in Mannheim, West Germany, while he served in the military. During this period abroad, Jennifer was employed by the City College of Chicago as registrar and director of public relations. Currently she works part time for WAAY-TV as producer and hostess of "Morning WAAY," a live news and public affairs program aired daily.

Jennifer's responsibilities as executive director of the Foundation will be to assist in the development of programs and activities, manage the day-to-day operations, and broaden the base of membership and financial support in the community. Specifically she will co-ordinate with the appropriate Foundation committees the various activities such as the lecture series, membership development, educational programs, and special projects.

Jennifer will be primarily responsible for keeping the work of the Historic Huntsville Foundation before the public by maintaining good channels of communication with the news media of Madison County. She will write articles for publication and arrange for broadcast news stories about Foundation activities, work with other preservation groups,

represent the Foundation in speaking engagements and other functions, and monitor the status of endangered properties.

Already Jennifer has plans to initiate a monthly newsletter for members to keep them current on Foundation functions and on the latest news of preservation successes and crises. Also she is arranging for a series of public service announcements on local radio stations and television channels.

For the present time, Jennifer will work twenty hours a week for the Foundation. In order to keep the office open each afternoon, she will require several volunteer assistants. Any member who can donate some time for answering the phone and doing clerical work at the Steamboat Gothic House office should contact Jennifer at 534-1700.

Historic Huntsville Foundation Office 205 Lowe Avenue, Huntsville, Alabama 3580l 205-534-1700 Hours: 1 to 5 p.m.



The Lyric Theatre on Washington Street burned the night of January 8, bringing to a close a tradition that had begun in 1912. In that year the original Lyric opened—in approximately the same location—to show two-reel silent moving pictures accompanied by a "two-piece orchestra." The price of admission was 5¢. In the late 1920s the first talking picture in Huntsville, "My Man" starring Fanny Brice, was presented at the Lyric. A Christmas morning fire in 1930 destroyed four buildings including the Lyric, but the theatre was rebuilt and opened again in December 1931. The above photograph shows the theatre as it appeared in the 1940s when it still retained its old marquee. The Lyric closed in 1978, but memories of Saturday afternoons spent there will linger in the minds of many Huntsvillians.

from the Chairman...

My term of office ends in May, and I want to take this opportunity to thank all of you for the support you have given me during the past two years that I have served as chairman of Historic Huntsville Foundation.


A long-range planning committee under the leadership of Freeda Darnell worked throughout last summer studying the direction our organization should take over the next few years. From this effort, we realized that we would have to go beyond our present volunteer structure in order to achieve the Foundation's full potential.

The board of directors made the decision to hire our first executive director and to establish a Foundation office. This is a big step to take, and it means that we will be able to provide our members and our community with many more exciting experiences in the field of historic preservation.

The Foundation has continued to grow in membership, in activity, and in visibility in the community during the past two years. With the quality of our membership and your willingness to bring to the board of directors new ideas for projects and your enthusiastic support for all those projects already undertaken, Historic Huntsville Foundation can be expected to be an important voice for preservation for years to come.

Tell your friends about the Foundation and ask them to join us!

Sarah W. Uhmen





from

Historic Huntsville Foundation, Inc. P. O. Box 786
Huntsville, Alabama 35804